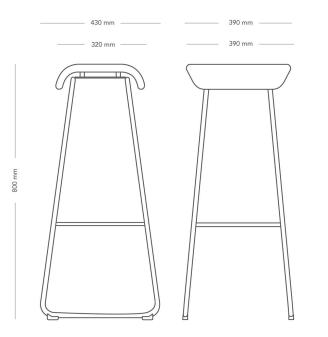
e|**F**|**6**

Sela

STOOL WITH SLEDGE, HIGH SEAT HEIGHT

Sela is a multifunctional stool that supports flexible sitting. The saddle seat provides an active sitting position and focuses on movement, by offering several ways to sit. Sela is mobile and easy to move and fits perfectly in activity-based offices.

For table heights approx. 1050 - 1150 mm.



MODEL	Stool with sledge		
VARIANTS	– Low		
	– Medium		
	– High		
ACCESSORIES	- Other colours on leg frame and castors.		
DETAILS	– Low seat height fits table height approx. 720mm, and has a rocking function. Medium seat height fits table height approx. 90 mm and high seat height fits table height approx. 1050 - 1150 mm.		
CONSTRUCTION	Stool with sledge has a powder-coated, bent steel pipe stand 16 mm (variety: EN10305-3 E220). Seat in molded wood with cut polyether foam all around, and upholstered. No glue between fabric and foam.		
DIMENSIONS	Height: 800 mm	Width: 390 mm	
	Depth: 430 mm	Seat height: 800 mm	
WEIGHT	5.2 kg		
TESTED	EN 16139:2013		



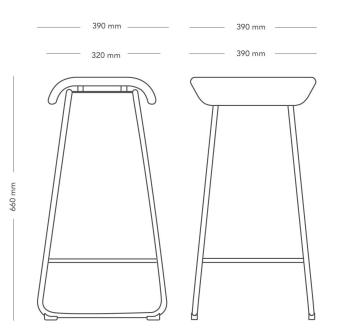
e|**F**|**6**

Sela

SELA STOOL WITH SLEDGE, MEDIUM SEAT HEIGHT

Sela is a multifunctional stool that supports flexible sitting. The saddle seat provides an active sitting position and focuses on movement, by offering several ways to sit. Sela is mobile and easy to move and fits perfectly in activity-based offices.

For table heights approx. 900 mm.



MODEL	Stool with sledge		
VARIANTS	– Low		
	– Medium		
	– High		
ACCESSORIES	– Other colours on leg frame and castors.		
DETAILS	– Low seat height fits table height approx. 720mm, and has a rocking function. Medium seat height fits table height approx. 900 mm and high seat height fits table height approx. 1050 - 1150 mm.		
CONSTRUCTION	Stool with sledge has a powder-coated, bent steel pipe stand 16x2 mm (variety: EN10305-3 E220). Seat in molded wood with cut polyether foam all around, and upholstered. No glue between fabric and foam.		
DIMENSIONS	Height: 660 mm	Width: 390 mm	
	Depth: 390 mm	Seat height: 660 mm	
WEIGHT	4.8 kg		
TESTED	EN 16139:2013		



e|**F**|**6**

Sela

STOOL WITH SLEDGE BASE, LOW SEAT HEIGHT

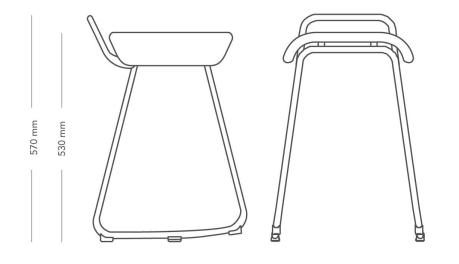
Sela is a multifunctional stool that supports flexible sitting. The saddle seat provides an active sitting position and focuses on movement, by offering several ways to sit. Sela is mobile and easy to move and fits perfectly in activity-based offices.

Low seat height has rocking function, suitable for table heights approx 720 mm.



_____ 390 mm

_____ 320 mm



MODEL	Stool with sledge		
VARIANTS	– Low		
	– Medium		
	– High		
ACCESSORIES	– Other colours on leg frame and castors.		
DETAILS	– Low seat height fits table height approx. 720 mm, and has a rocking function. Medium seat height fits table height approx. 900 mm and high seat height fits table height approx. 1050 - 1150 mm.		
CONSTRUCTION	Stool with sledge has a powder-coated, bent steel pipe stand 16x2 mm (variety: EN10305-3 E220). Seat in molded wood with cut polyether foam all around, and upholstered. No glue between fabric and foam.		
DIMENSIONS	Height: 570 mm	Width: 380 mm	
	Depth: 480 mm	Seat height: 530 mm	
WEIGHT	4.1 kg		
TESTED	EN 16139:2013		
GUARANTEE	5 years		

