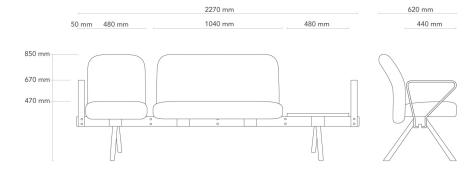


4-MODULE BEAM, SPACE FOR TWO SIDE ARMRESTS

Appoint is a flexible beam sofa designed in collaboration with Olle Lundberg. With its soft, Scandinavian shapes and wooden details, it creates a warm, stylish, and comfortable seating environment for public spaces such as waiting areas, receptions, and airports.

The sofa offers high seating comfort and clearly defined seats. It can be upholstered in disinfectable faux leather and features a split seat and back (crumb gap), making it ideal for environments with strict hygiene requirements. The open leg construction makes cleaning easier, and the sofa can also be fixed to the floor.



MODEL	Modular sofa			
VARIANTS	– Seat	– Double seat		
	– Side table	– Corner table		
	– 4-module	– 3-module		
	– 2-module	– Standard legs		
	– Spacer leg			
ACCESSORIES	– Raised seat			
	- Armrest, metal, no upholstery			
	- Armrest, upholstered	in textile or leather		
	- Armrest, upholstered	 Armrest, upholstered in black leather 		
	– Other fabrics and leat	her		
	– Alternative colours			
DETAILS	 Appoint can be upholstered in disinfectable artificial lefeatures a divided seat and backrest (crumb gap), making for environments with strict hygiene requirements. The frame simplifies cleaning, and the sofa can also be fixed floor. 			
	the rear wall), an extra-v	ith spacer legs (creating extra distance from wide seat, raised seat height, and can be bles and angled corner tables.		
	either fully in metal or u	ed seating positions and armrests, available pholstered in artificial leather or fabric. and at the ends or between each seat.		





CONSTRUCTION	The seat and backrest are made of plywood and moulded PUR foam, with a removable fabric cover attached via zip. A steel bracket connects the seat and backrest for added structural stability. The beam is crafted from finger-jointed solid wood with a water-based lacquer finish. Legs and brackets are made of powder-coated metal, featuring adjustable plastic glides. The tabletop with a bevelled edge has a 22 mm MDF core, while the version with a straight edge features a 22 mm fibreboard core. Surface layer thickness ranges from 0.2 to 2 mm, depending on the selected material.	
DIMENSIONS	Height: 850 mm	Width: 2270 mm
	Depth: 620 mm Connectable: Ja	Seat height: 470 mm
TESTED	EN 16139:2013	
WARRANTY	5 years	





4-MODULE BEAM, SPACE FOR ONE SIDE ARMREST

Appoint is a flexible beam sofa designed in collaboration with Olle Lundberg. With its soft, Scandinavian shapes and wooden details, it creates a warm, stylish, and comfortable seating environment for public spaces such as waiting areas, receptions, and airports.

The sofa offers high seating comfort and clearly defined seats. It can be upholstered in disinfectable faux leather and features a split seat and back (crumb gap), making it ideal for environments with strict hygiene requirements. The open leg construction makes cleaning easier, and the sofa can also be fixed to the floor.

			2220 mm		620 mm
	50 mm 4	80 mm	1040 mm	 480 mm	440 mm
850 mm					
670 mm					
470 mm		0	0		

MODEL	Modular sofa			
VARIANTS	– Seat	– Double seat		
	– Side table	– Corner table		
	– 4-module	– 3-module		
	– 2-module	– Standard legs		
	– Spacer leg			
ACCESSORIES	– Raised seat			
	- Armrest, metal, no upholstery			
	- Armrest, upholstered	in textile or leather		
	- Armrest, upholstered	 Armrest, upholstered in black leather 		
	– Other fabrics and leat	her		
	– Alternative colours			
DETAILS	 Appoint can be upholstered in disinfectable artificial lefeatures a divided seat and backrest (crumb gap), making for environments with strict hygiene requirements. The frame simplifies cleaning, and the sofa can also be fixed floor. 			
	the rear wall), an extra-v	ith spacer legs (creating extra distance from wide seat, raised seat height, and can be bles and angled corner tables.		
	either fully in metal or u	ed seating positions and armrests, available pholstered in artificial leather or fabric. and at the ends or between each seat.		





CONSTRUCTION	The seat and backrest are made of plywood and moulded PUR foam, with a removable fabric cover attached via zip. A steel bracket connects the seat and backrest for added structural stability. The beam is crafted from finger-jointed solid wood with a water-based lacquer finish. Legs and brackets are made of powder-coated metal, featuring adjustable plastic glides. The tabletop with a bevelled edge has a 22 mm MDF core, while the version with a straight edge features a 22 mm fibreboard core. Surface layer thickness ranges from 0.2 to 2 mm, depending on the selected material.	
DIMENSIONS	Height: 850 mm	Width: 2220 mm
	Depth: 620 mm	Seat height: 470 mm
	Seat width: 480 mm	Sit depth: 440 mm
	Connectable: Ja	
TESTED	EN 16139:2013	
WARRANTY	5 years	

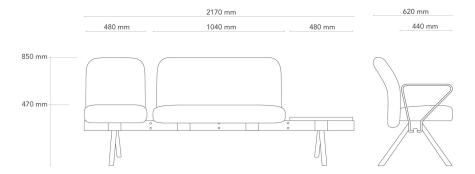




4-SEAT APPOINT, FREESTANDING

Appoint is a flexible beam sofa designed in collaboration with Olle Lundberg. With its soft, Scandinavian shapes and wooden details, it creates a warm, stylish, and comfortable seating environment for public spaces such as waiting areas, receptions, and airports.

The sofa offers high seating comfort and clearly defined seats. It can be upholstered in disinfectable faux leather and features a split seat and back (crumb gap), making it ideal for environments with strict hygiene requirements. The open leg construction makes cleaning easier, and the sofa can also be fixed to the floor.



MODEL	Modular sofa		
VARIANTS	– Seat	– Double seat	
	– Side table	– Corner table	
	– 4-module	– 3-module	
	– 2-module	– Standard legs	
	– Spacer leg		
ACCESSORIES	– Raised seat		
	– Armrest, metal, no upholstery		
	- Armrest, upholstered	in textile or leather	
	- Armrest, upholstered	in black leather	
	 Other fabrics and leat 	her	
	– Alternative colours		
DETAILS	features a divided seat for environments with s	stered in disinfectable artificial leather and and backrest (crumb gap), making it ideal trict hygiene requirements. The open leg g, and the sofa can also be fixed to the	
	the rear wall), an extra-v	ith spacer legs (creating extra distance from vide seat, raised seat height, and can be bles and angled corner tables.	
	either fully in metal or u	ed seating positions and armrests, available pholstered in artificial leather or fabric. ned at the ends or between each seat.	





CONSTRUCTION	The seat and backrest are made of plywood and moulded PUR foam, with a removable fabric cover attached via zip. A steel bracket connects the seat and backrest for added structural stability. The beam is crafted from finger-jointed solid wood with a water-based lacquer finish. Legs and brackets are made of powder-coated metal, featuring adjustable plastic glides.	
	The tabletop with a bevelled edge has a 22 mm MDF core, while the version with a straight edge features a 22 mm fibreboard core. Surface layer thickness ranges from 0.2 to 2 mm, depending on the selected material.	
DIMENSIONS	Height: 850 mm Width: 2170 mm	
	Depth: 620 mm	Seat height: 470 mm
	Connectable: Ja	
TESTED	EN 16139:2013	
WARRANTY	5 years	

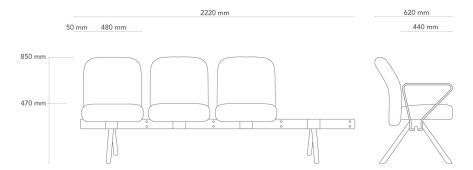




4-MODULE CORNER BEAM, SPACE FOR CORNER TABLE

Appoint is a flexible beam sofa designed in collaboration with Olle Lundberg. With its soft, Scandinavian shapes and wooden details, it creates a warm, stylish, and comfortable seating environment for public spaces such as waiting areas, receptions, and airports.

The sofa offers high seating comfort and clearly defined seats. It can be upholstered in disinfectable faux leather and features a split seat and back (crumb gap), making it ideal for environments with strict hygiene requirements. The open leg construction makes cleaning easier, and the sofa can also be fixed to the floor.



MODEL	Modular sofa	
VARIANTS	– Seat	– Double seat
	– Side table	– Corner table
	– 4-module	– 3-module
	– 2-module	– Standard legs
	– Spacer leg	
ACCESSORIES	– Raised seat	
	– Armrest, metal, no upł	nolstery
	 Armrest, upholstered i 	n textile or leather
	 Armrest, upholstered i 	n black leather
	– Other fabrics and leath	ner
	– Alternative colours	
DETAILS	 Appoint can be upholstered in disinfectable artificial le features a divided seat and backrest (crumb gap), making for environments with strict hygiene requirements. The confirmed simplifies cleaning, and the sofa can also be fixed floor. 	
	the rear wall), an extra-w	th spacer legs (creating extra distance from vide seat, raised seat height, and can be les and angled corner tables.
	either fully in metal or uլ	d seating positions and armrests, available oholstered in artificial leather or fabric. ned at the ends or between each seat.





The seat and backrest are made of plywood and moulded PUR foam, with a removable fabric cover attached via zip. A steel bracket connects the seat and backrest for added structural stability. The beam is crafted from finger-jointed solid wood with a water-based lacquer finish. Legs and brackets are made of powder-coated metal, featuring adjustable plastic glides.		
The tabletop with a bevelled edge has a 22 mm MDF core, while the version with a straight edge features a 22 mm fibreboard core. Surface layer thickness ranges from 0.2 to 2 mm, depending on the selected material.		
Height: 850 mm Width: 2220 mm		
Depth: 620 mm	Seat height: 470 mm	
Sit depth: 440 mm	Connectable: Ja	
EN 16139:2013		
5 years		
	foam, with a removable fabric of bracket connects the seat and be stability. The beam is crafted frow water-based lacquer finish. Legal coated metal, featuring adjustal. The tabletop with a bevelled extended the version with a straight edge Surface layer thickness ranges for the selected material. Height: 850 mm Depth: 620 mm Sit depth: 440 mm EN 16139:2013	





3-MODULE BEAM, SPACE FOR TWO SIDE ARMRESTS

Appoint is a flexible beam sofa designed in collaboration with Olle Lundberg. With its soft, Scandinavian shapes and wooden details, it creates a warm, stylish, and comfortable seating environment for public spaces such as waiting areas, receptions, and airports.

The sofa offers high seating comfort and clearly defined seats. It can be upholstered in disinfectable faux leather and features a split seat and back (crumb gap), making it ideal for environments with strict hygiene requirements. The open leg construction makes cleaning easier, and the sofa can also be fixed to the floor.

		1720 n	nm	620 mm
	50 mm	1040 mm	480 mm	440 mm
850 mm				
670 mm				
470 mm		0	0	
		- 1		

MODEL	Modular sofa			
VARIANTS	– Seat	– Double seat		
	– Side table	– Corner table		
	– 4-module	– 3-module		
	– 2-module	– Standard legs		
	– Spacer leg			
ACCESSORIES	– Raised seat			
	- Armrest, metal, no upholstery			
	- Armrest, upholstered in textile or leather			
	- Armrest, upholstered	in black leather		
	 Other fabrics and leat 	her		
	– Alternative colours			
DETAILS	features a divided seat a for environments with s	stered in disinfectable artificial leather and and backrest (crumb gap), making it ideal trict hygiene requirements. The open leg g, and the sofa can also be fixed to the		
	the rear wall), an extra-v	Appoint is adaptable with spacer legs (creating extra distance from the rear wall), an extra-wide seat, raised seat height, and can be complemented with tables and angled corner tables.		
	either fully in metal or u	ed seating positions and armrests, available pholstered in artificial leather or fabric. ned at the ends or between each seat.		





The seat and backrest are made of plywood and moulded PUR foam, with a removable fabric cover attached via zip. A steel bracket connects the seat and backrest for added structural stability. The beam is crafted from finger-jointed solid wood with a water-based lacquer finish. Legs and brackets are made of powder-coated metal, featuring adjustable plastic glides.		
The tabletop with a bevelled edge has a 22 mm MDF core, while the version with a straight edge features a 22 mm fibreboard core. Surface layer thickness ranges from 0.2 to 2 mm, depending on the selected material.		
Height: 850 mm Width: 1720 mm		
Depth: 620 mm	Seat height: 470 mm	
Sit depth: 440 mm	Connectable: Ja	
EN 16139:2013		
5 years		
	foam, with a removable fabric of bracket connects the seat and be stability. The beam is crafted frow water-based lacquer finish. Legal coated metal, featuring adjustal. The tabletop with a bevelled extended the version with a straight edge. Surface layer thickness ranges for the selected material. Height: 850 mm Depth: 620 mm Sit depth: 440 mm EN 16139:2013	





3-MODULE BEAM, SPACE FOR ONE SIDE ARMREST

Appoint is a flexible beam sofa designed in collaboration with Olle Lundberg. With its soft, Scandinavian shapes and wooden details, it creates a warm, stylish, and comfortable seating environment for public spaces such as waiting areas, receptions, and airports.

The sofa offers high seating comfort and clearly defined seats. It can be upholstered in disinfectable faux leather and features a split seat and back (crumb gap), making it ideal for environments with strict hygiene requirements. The open leg construction makes cleaning easier, and the sofa can also be fixed to the floor.

			1670 mm	 620 mm
	50 mm	480 mm	480 mm	440 mm
850 mm				
670 mm	$ \Box$			
470 mm				

MODEL	Modular sofa		
VARIANTS	– Seat	– Double seat	
	– Side table	– Corner table	
	– 4-module	– 3-module	
	– 2-module	– Standard legs	
	– Spacer leg		
ACCESSORIES	– Raised seat		
	– Armrest, metal, no up	holstery	
	- Armrest, upholstered	in textile or leather	
	– Armrest, upholstered	in black leather	
	– Other fabrics and leat	her	
	– Alternative colours		
DETAILS - Appoint can be upholstered in disinfectable art features a divided seat and backrest (crumb gap) for environments with strict hygiene requirements frame simplifies cleaning, and the sofa can also be floor.		and backrest (crumb gap), making it ideal crict hygiene requirements. The open leg	
	Appoint is adaptable with spacer legs (creating extra distance from the rear wall), an extra-wide seat, raised seat height, and can be complemented with tables and angled corner tables.		
It features clearly defined seating positions and a either fully in metal or upholstered in artificial leat Armrests can be positioned at the ends or betwee		pholstered in artificial leather or fabric.	





CONSTRUCTION	The seat and backrest are made of plywood and moulded PUR foam, with a removable fabric cover attached via zip. A steel bracket connects the seat and backrest for added structural stability. The beam is crafted from finger-jointed solid wood with a water-based lacquer finish. Legs and brackets are made of powder coated metal, featuring adjustable plastic glides.	
The tabletop with a bevelled edge has a 22 mm MDF the version with a straight edge features a 22 mm fibr Surface layer thickness ranges from 0.2 to 2 mm, depet the selected material.		edge features a 22 mm fibreboard core.
DIMENSIONS	Height: 850 mm	Width: 1670 mm
	Depth: 620 mm	Seat height: 470 mm
	Sit depth: 440 mm	Connectable: Ja
TESTED	EN 16139:2013	
WARRANTY	5 years	

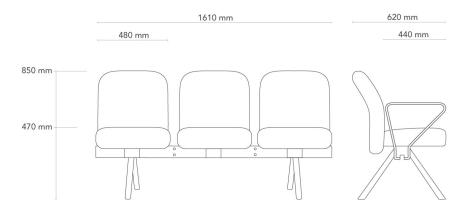




3-MODULE BEAM

Appoint is a flexible beam sofa designed in collaboration with Olle Lundberg. With its soft, Scandinavian shapes and wooden details, it creates a warm, stylish, and comfortable seating environment for public spaces such as waiting areas, receptions, and airports.

The sofa offers high seating comfort and clearly defined seats. It can be upholstered in disinfectable faux leather and features a split seat and back (crumb gap), making it ideal for environments with strict hygiene requirements. The open leg construction makes cleaning easier, and the sofa can also be fixed to the floor.



MODEL	Modular sofa			
VARIANTS	– Seat	– Double seat		
	– Side table	– Corner table		
	– 4-module	– 3-module		
	– 2-module	– Standard legs		
	– Spacer leg			
ACCESSORIES	– Raised seat			
	- Armrest, metal, no upholstery			
	- Armrest, upholstered in textile or leather			
	 Armrest, upholstered in black leather 			
	– Other fabrics and leath	ner		
	– Alternative colours			
DETAILS	features a divided seat a for environments with st	stered in disinfectable artificial leather and and backrest (crumb gap), making it ideal rict hygiene requirements. The open legg, and the sofa can also be fixed to the		
	Appoint is adaptable with spacer legs (creating extra distance from the rear wall), an extra-wide seat, raised seat height, and can be complemented with tables and angled corner tables.			
	either fully in metal or up	d seating positions and armrests, available pholstered in artificial leather or fabric. ned at the ends or between each seat.		





CONSTRUCTION	The seat and backrest are made of plywood and moulded PUR foam, with a removable fabric cover attached via zip. A steel bracket connects the seat and backrest for added structural stability. The beam is crafted from finger-jointed solid wood with a water-based lacquer finish. Legs and brackets are made of powder-coated metal, featuring adjustable plastic glides. The tabletop with a bevelled edge has a 22 mm MDF core, while the version with a straight edge features a 22 mm fibreboard core. Surface layer thickness ranges from 0.2 to 2 mm, depending on	
DIMENSIONS	the selected material. Height: 850 mm	Width: 1610 mm
DIMENSIONS	Depth: 620 mm	Seat height: 470 mm
		ő
	Sit depth: 440 mm	Connectable: Ja
TESTED	EN 16139:2013	
WARRANTY	5 years	

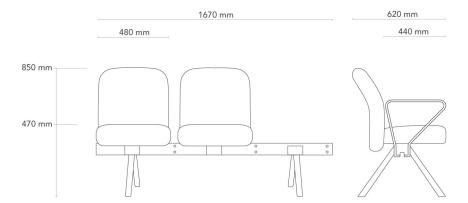




3-MODULE CORNER BEAM, SPACE FOR CORNER TABLE

Appoint is a flexible beam sofa designed in collaboration with Olle Lundberg. With its soft, Scandinavian shapes and wooden details, it creates a warm, stylish, and comfortable seating environment for public spaces such as waiting areas, receptions, and airports.

The sofa offers high seating comfort and clearly defined seats. It can be upholstered in disinfectable faux leather and features a split seat and back (crumb gap), making it ideal for environments with strict hygiene requirements. The open leg construction makes cleaning easier, and the sofa can also be fixed to the floor.



MODEL	Modular sofa		
VARIANTS	– Seat	– Double seat	
	– Side table	– Corner table	
	– 4-module	– 3-module	
	– 2-module	– Standard legs	
	– Spacer leg		
ACCESSORIES	– Raised seat		
	– Armrest, metal, no upł	nolstery	
	- Armrest, upholstered i	n textile or leather	
	– Armrest, upholstered i	n black leather	
	– Other fabrics and leath	ner	
	– Alternative colours		
DETAILS - Appoint can be upholstered in disinfectab features a divided seat and backrest (crumb for environments with strict hygiene require frame simplifies cleaning, and the sofa can a floor.		and backrest (crumb gap), making it ideal rict hygiene requirements. The open leg	
	Appoint is adaptable with spacer legs (creating extra distance from the rear wall), an extra-wide seat, raised seat height, and can be complemented with tables and angled corner tables.		
	It features clearly defined seating positions and armrests, available either fully in metal or upholstered in artificial leather or fabric. Armrests can be positioned at the ends or between each seat.		





CONSTRUCTION	The seat and backrest are made of plywood and moulded PUR foam, with a removable fabric cover attached via zip. A steel bracket connects the seat and backrest for added structural stability. The beam is crafted from finger-jointed solid wood with a water-based lacquer finish. Legs and brackets are made of powder-coated metal, featuring adjustable plastic glides. The tabletop with a bevelled edge has a 22 mm MDF core, while the version with a straight edge features a 22 mm fibreboard core. Surface layer thickness ranges from 0.2 to 2 mm, depending on the selected material.	
DIMENSIONS	Height: 850 mm	Width: 1670 mm
	Depth: 620 mm	Seat height: 470 mm
	Sit depth: 440 mm	Connectable: Ja
TESTED	EN 16139:2013	
WARRANTY	5 years	





2-MODULE BEAM, SPACE FOR TWO SIDE ARMRESTS

Appoint is a flexible beam sofa designed in collaboration with Olle Lundberg. With its soft, Scandinavian shapes and wooden details, it creates a warm, stylish, and comfortable seating environment for public spaces such as waiting areas, receptions, and airports.

The sofa offers high seating comfort and clearly defined seats. It can be upholstered in disinfectable faux leather and features a split seat and back (crumb gap), making it ideal for environments with strict hygiene requirements. The open leg construction makes cleaning easier, and the sofa can also be fixed to the floor.

	1160 mm	620 mm
	50 <u>mm 480 mm</u>	440 mm
850 mm		
670 mm		
470 mm		

MODEL	Modular sofa		
VARIANTS	– Seat	– Double seat	
	– Side table	– Corner table	
	– 4-module	– 3-module	
	– 2-module	– Standard legs	
	– Spacer leg		
ACCESSORIES	– Raised seat		
	– Armrest, metal, no upl	nolstery	
	 Armrest, upholstered i 	n textile or leather	
	 Armrest, upholstered i 	n black leather	
	- Other fabrics and leath	ner	
	– Alternative colours		
DETAILS - Appoint can be upholstered in disinfectable features a divided seat and backrest (crumb go for environments with strict hygiene requirem frame simplifies cleaning, and the sofa can als floor.		and backrest (crumb gap), making it ideal rict hygiene requirements. The open leg	
	Appoint is adaptable with spacer legs (creating extra distance from the rear wall), an extra-wide seat, raised seat height, and can be complemented with tables and angled corner tables.		
	either fully in metal or u	It features clearly defined seating positions and armrests, available either fully in metal or upholstered in artificial leather or fabric. Armrests can be positioned at the ends or between each seat.	





CONSTRUCTION	The seat and backrest are made of plywood and moulded PUR foam, with a removable fabric cover attached via zip. A steel bracket connects the seat and backrest for added structural stability. The beam is crafted from finger-jointed solid wood with a water-based lacquer finish. Legs and brackets are made of powder-coated metal, featuring adjustable plastic glides.		
	The tabletop with a bevelled edge has a 22 mm MDF core, while the version with a straight edge features a 22 mm fibreboard core. Surface layer thickness ranges from 0.2 to 2 mm, depending on the selected material.		
DIMENSIONS	Height: 850 mm	Width: 1160 mm	
	Depth: 620 mm	Seat height: 470 mm	
	Sit depth: 440 mm	Connectable: Ja	
TESTED	EN 16139:2013		
WARRANTY	5 years		





2-MODULE BEAM, SPACE FOR ONE SIDE ARMREST

Appoint is a flexible beam sofa designed in collaboration with Olle Lundberg. With its soft, Scandinavian shapes and wooden details, it creates a warm, stylish, and comfortable seating environment for public spaces such as waiting areas, receptions, and airports.

The sofa offers high seating comfort and clearly defined seats. It can be upholstered in disinfectable faux leather and features a split seat and back (crumb gap), making it ideal for environments with strict hygiene requirements. The open leg construction makes cleaning easier, and the sofa can also be fixed to the floor.

	1110	0 mm	620 mm
	50 mm 480 mm		440 mm
850 mm -			
670 mm -			
470 mm		000000000000000000000000000000000000000	

MODEL	Modular sofa			
VARIANTS	– Seat	– Double seat		
	– Side table	– Corner table		
	– 4-module	– 3-module		
	– 2-module	– Standard legs		
	– Spacer leg			
ACCESSORIES	– Raised seat			
	– Armrest, metal, no upholstery			
	- Armrest, upholstered in textile or leather			
	 Armrest, upholstered in black leather 			
	– Other fabrics and leather			
	– Alternative colours			
DETAILS	features a divided seat a for environments with st	stered in disinfectable artificial leather and and backrest (crumb gap), making it ideal rict hygiene requirements. The open leg g, and the sofa can also be fixed to the		
	Appoint is adaptable with spacer legs (creating extra distance from the rear wall), an extra-wide seat, raised seat height, and can be complemented with tables and angled corner tables.			
	either fully in metal or u	d seating positions and armrests, available pholstered in artificial leather or fabric. ned at the ends or between each seat.		





CONSTRUCTION	The seat and backrest are made of plywood and moulded PUR foam, with a removable fabric cover attached via zip. A steel bracket connects the seat and backrest for added structural stability. The beam is crafted from finger-jointed solid wood with a water-based lacquer finish. Legs and brackets are made of powder-coated metal, featuring adjustable plastic glides. The tabletop with a bevelled edge has a 22 mm MDF core, while the version with a straight edge features a 22 mm fibreboard core.	
		nges from 0.2 to 2 mm, depending on
DIMENSIONS	Height: 850 mm	Width: 1110 mm
	Depth: 620 mm	Seat height: 470 mm
	Sit depth: 440 mm	Connectable: Ja
TESTED	EN 16139:2013	
WARRANTY	5 years	

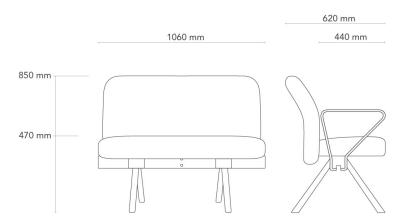




2-MODULE BEAM

Appoint is a flexible beam sofa designed in collaboration with Olle Lundberg. With its soft, Scandinavian shapes and wooden details, it creates a warm, stylish, and comfortable seating environment for public spaces such as waiting areas, receptions, and airports.

The sofa offers high seating comfort and clearly defined seats. It can be upholstered in disinfectable faux leather and features a split seat and back (crumb gap), making it ideal for environments with strict hygiene requirements. The open leg construction makes cleaning easier, and the sofa can also be fixed to the floor.



MODEL	Modular sofa	
VARIANTS	– Seat	– Double seat
	– Side table	– Corner table
	– 4-module	– 3-module
	– 2-module	– Standard legs
	– Spacer leg	
ACCESSORIES	– Raised seat	
	- Armrest, metal, no upholstery	
	- Armrest, upholstered in textile or leather	
	 Armrest, upholstered in black leather 	
	- Other fabrics and leather	
	– Alternative colours	
DETAILS	 Appoint can be upholstered in disinfectable artificial leather features a divided seat and backrest (crumb gap), making it for environments with strict hygiene requirements. The oper frame simplifies cleaning, and the sofa can also be fixed to the floor. 	
	Appoint is adaptable with spacer legs (creating extra distance from the rear wall), an extra-wide seat, raised seat height, and can be complemented with tables and angled corner tables.	
	It features clearly defined seating positions and armrests, available either fully in metal or upholstered in artificial leather or fabric. Armrests can be positioned at the ends or between each seat.	





CONSTRUCTION	The seat and backrest are made of plywood and moulded PUR foam, with a removable fabric cover attached via zip. A steel bracket connects the seat and backrest for added structural stability. The beam is crafted from finger-jointed solid wood with a water-based lacquer finish. Legs and brackets are made of powder-coated metal, featuring adjustable plastic glides. The tabletop with a bevelled edge has a 22 mm MDF core, while the version with a straight edge features a 22 mm fibreboard core. Surface layer thickness ranges from 0.2 to 2 mm, depending on	
DIMENSIONIS	the selected material.	
DIMENSIONS	Height: 850 mm	Width: 1060 mm
	Depth: 620 mm	Seat height: 470 mm
	Sit depth: 440 mm	Connectable: Ja
TESTED	EN 16139:2013	
WARRANTY	5 years	

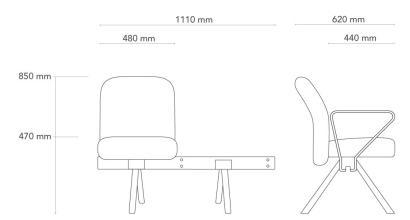




2-MODULE CORNER BEAM, SPACE FOR CORNER TABLE

Appoint is a flexible beam sofa designed in collaboration with Olle Lundberg. With its soft, Scandinavian shapes and wooden details, it creates a warm, stylish, and comfortable seating environment for public spaces such as waiting areas, receptions, and airports.

The sofa offers high seating comfort and clearly defined seats. It can be upholstered in disinfectable faux leather and features a split seat and back (crumb gap), making it ideal for environments with strict hygiene requirements. The open leg construction makes cleaning easier, and the sofa can also be fixed to the floor.



MODEL	Modular sofa	
VARIANTS	– Seat	– Double seat
	– Side table	– Corner table
	– 4-module	– 3-module
	– 2-module	– Standard legs
	– Spacer leg	
ACCESSORIES	– Raised seat	
	- Armrest, metal, no upholstery	
	- Armrest, upholstered in textile or leather	
	- Armrest, upholstered in black leather	
	- Other fabrics and leather	
	– Alternative colours	
DETAILS	 Appoint can be upholstered in disinfectable artificial leather and features a divided seat and backrest (crumb gap), making it ideal for environments with strict hygiene requirements. The open leg frame simplifies cleaning, and the sofa can also be fixed to the floor. 	
	Appoint is adaptable with spacer legs (creating extra distance from the rear wall), an extra-wide seat, raised seat height, and can be complemented with tables and angled corner tables.	
	either fully in metal or uլ	d seating positions and armrests, available pholstered in artificial leather or fabric. ned at the ends or between each seat.





CONSTRUCTION	The seat and backrest are made of plywood and moulded PUR foam, with a removable fabric cover attached via zip. A steel bracket connects the seat and backrest for added structural stability. The beam is crafted from finger-jointed solid wood with a water-based lacquer finish. Legs and brackets are made of powder-coated metal, featuring adjustable plastic glides. The tabletop with a bevelled edge has a 22 mm MDF core, while the version with a straight edge features a 22 mm fibreboard core.	
		nges from 0.2 to 2 mm, depending on
DIMENSIONS	Height: 850 mm	Width: 1110 mm
	Depth: 620 mm	Seat height: 470 mm
	Sit depth: 440 mm	Connectable: Ja
TESTED	EN 16139:2013	
WARRANTY	5 years	





SPACER LEG, FOR WALL PLACEMENT

Appoint is a flexible beam sofa designed in collaboration with Olle Lundberg. With its soft, Scandinavian shapes and wooden details, it creates a warm, stylish, and comfortable seating environment for public spaces such as waiting areas, receptions, and airports.

The sofa offers high seating comfort and clearly defined seats. It can be upholstered in disinfectable faux leather and features a split seat and back (crumb gap), making it ideal for environments with strict hygiene requirements. The open leg construction makes cleaning easier, and the sofa can also be fixed to the floor.

Appoint is modular and adaptable – it can be configured with armrests, tables, various seat widths, seat height adjustments, and spacer legs. Thanks to its thoughtful design, components can easily be replaced or reconfigured when needed.

660 mm 440 mm



Modular sofa	
– Seat	– Double seat
– Side table	– Corner table
– 4-module	– 3-module
– 2-module	– Standard legs
– Spacer leg	
– Raised seat	
- Armrest, metal, no upholstery	
- Armrest, upholstered in textile or leather	
 Armrest, upholstered in black leather 	
– Other fabrics and leather	
– Alternative colours	
 Appoint can be upholstered in disinfectable artificial leather and features a divided seat and backrest (crumb gap), making it ideal for environments with strict hygiene requirements. The open leg frame simplifies cleaning, and the sofa can also be fixed to the floor. 	
Appoint is adaptable with spacer legs (creating extra distance from the rear wall), an extra-wide seat, raised seat height, and can be complemented with tables and angled corner tables.	
either fully in metal or up	d seating positions and armrests, available pholstered in artificial leather or fabric. and at the ends or between each seat.
	 Seat Side table 4-module 2-module Spacer leg Raised seat Armrest, metal, no uph Armrest, upholstered in Armrest, upholstered in Other fabrics and leath Alternative colours Appoint can be uphols features a divided seat a for environments with str frame simplifies cleaning floor. Appoint is adaptable with the rear wall), an extra-w complemented with table It features clearly defined either fully in metal or up





CONSTRUCTION	The seat and backrest are made of plywood and moulded PUR foam, with a removable fabric cover attached via zip. A steel bracket connects the seat and backrest for added structural stability. The beam is crafted from finger-jointed solid wood with a water-based lacquer finish. Legs and brackets are made of powder-coated metal, featuring adjustable plastic glides.
	The tabletop with a bevelled edge has a 22 mm MDF core, while the version with a straight edge features a 22 mm fibreboard core. Surface layer thickness ranges from 0.2 to 2 mm, depending on the selected material.
DIMENSIONS	Depth: 660 mm Seat height: 470 mm Sit depth: 440 mm
TESTED	EN 16139:2013
WARRANTY	5 years

