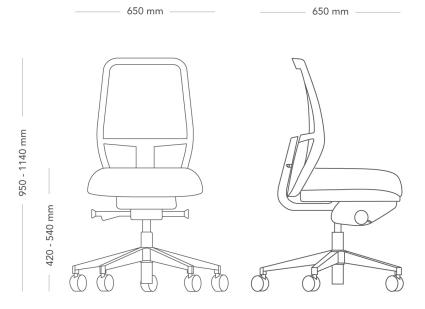


MESH BACK 50 (SOFT SEAT)

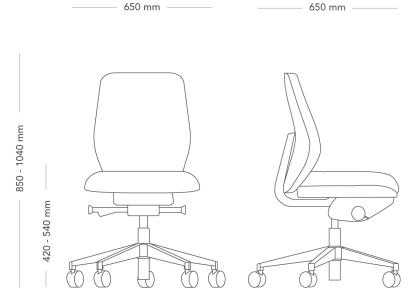


| MODEL | Savo Soul workchair | | |
|--------------|---|-------------------------------------|--|
| VARIANTS | – Back 40 | – Back 50 | |
| | – Back 60 | – Mesh back | |
| | – Seat Small | – Seat Medium | |
| | – Seat Soft | | |
| ACCESSORIES | – Neckrest | | |
| | – Armrests | | |
| | – Options for castors | | |
| CONSTRUCTION | Mesh back with frame and J-bar made of recycled plastic. Upholstered back with frame made of recycled plastic and cold foam, covered with fabric. Seat frame made of plastic with cold foam padding. Mechanism in recycled aluminium. Heightadjustable steel pillar. 5-star swivel base made of cast recycled aluminum, or recycled plastic, with castors diameter 60 mm. Armrests (optional) made of injection-molded recycled plastic and die-cast recycled aluminum. Headrest (optional) with recycled plastic frame with cold foam padding. | | |
| DIMENSIONS | Height: 950-1140 mm | Width: 650 mm | |
| | Depth: 650 mm | Seat height (with load): 440-540 mm | |
| | | Seat depth: 390 - 490 mm | |
| TESTED | EN1335- 1, -2:2018, EN1728 | | |
| WARRANTY | 10 years | | |





40 BACK (SMALL SEAT)

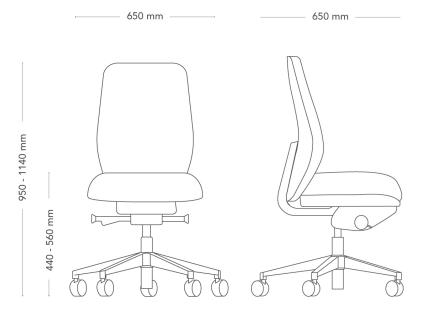


| MODEL | Savo Soul workchair | | |
|--------------|---|-------------------------------------|--|
| VARIANTS | – Back 40 | – Back 50 | |
| | – Back 60 | – Mesh back | |
| | – Seat Small | – Seat Medium | |
| | – Seat Soft | | |
| ACCESSORIES | – Neckrest | | |
| | – Armrests | | |
| | – Options for castors | | |
| CONSTRUCTION | Mesh back with frame and J-bar made of recycled plastic. Upholstered back with frame made of recycled plastic and cold foam, covered with fabric. Seat frame made of plastic with cold foam padding. Mechanism in recycled aluminium. Heightadjustable steel pillar. 5-star swivel base made of cast recycled aluminum, or recycled plastic, with castors diameter 60 mm. Armrests (optional) made of injection-molded recycled plastic and die-cast recycled aluminum. Headrest (optional) with recycled plastic frame with cold foam padding. | | |
| DIMENSIONS | Height: 850-1040 mm | Width: 650 mm | |
| | Depth: 650 mm | Seat height (with load): 420-540 mm | |
| | | Seat depth: 380 - 480 mm | |
| TESTED | EN1335- 1, -2:2018, EN1728 | | |
| WARRANTY | 10 years | ~ | |





50 BACK (SOFT SEAT)



| MODEL | Savo Soul workchair | | |
|--------------|---|-------------------------------------|--|
| VARIANTS | – Back 40 | – Back 50 | |
| | – Back 60 | – Mesh back | |
| | – Seat Small | – Seat Medium | |
| | – Seat Soft | | |
| ACCESSORIES | – Neckrest | | |
| | – Armrests | | |
| | – Options for castors | | |
| CONSTRUCTION | Mesh back with frame and J-bar made of recycled plastic. Upholstered back with frame made of recycled plastic and cold foam, covered with fabric. Seat frame made of plastic with cold foam padding. Mechanism in recycled aluminium. Heightadjustable steel pillar. 5-star swivel base made of cast recycled aluminum, or recycled plastic, with castors diameter 60 mm. Armrests (optional) made of injection-molded recycled plastic and die-cast recycled aluminum. Headrest (optional) with recycled plastic frame with cold foam padding. | | |
| DIMENSIONS | Height: 950-1140 mm | Width: 650 mm | |
| | Depth: 650 mm | Seat height (with load): 440-560 mm | |
| | | Seat depth: 380 - 480 mm | |
| WEIGHT | 15.7 kg | | |
| TESTED | EN1335- 1, -2:2018, EN1728 | | |





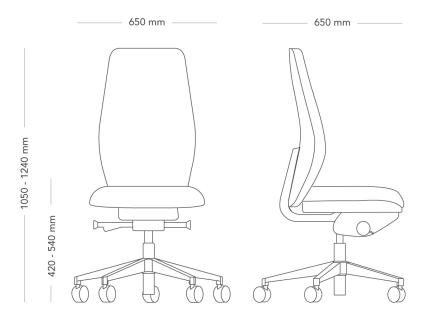
WARRANTY

10 years





60 BACK (MEDIUM SEAT)



| MODEL | Savo Soul workchair | | |
|--------------|---|-------------------------------------|--|
| VARIANTS | – Back 40 | – Back 50 | |
| | – Back 60 | – Mesh back | |
| | – Seat Small | – Seat Medium | |
| | – Seat Soft | | |
| ACCESSORIES | – Neckrest | | |
| | – Armrests | | |
| | – Options for castors | | |
| CONSTRUCTION | Mesh back with frame and J-bar made of recycled plastic. Upholstered back with frame made of recycled plastic and cold foam, covered with fabric. Seat frame made of plastic with cold foam padding. Mechanism in recycled aluminium. Heightadjustable steel pillar. 5-star swivel base made of cast recycled aluminum, or recycled plastic, with castors diameter 60 mm. Armrests (optional) made of injection-molded recycled plastic and die-cast recycled aluminum. Headrest (optional) with recycled plastic frame with cold foam padding. | | |
| DIMENSIONS | Height: 1050-1240 mm | Width: 650 mm | |
| | Depth: 650 mm | Seat height (with load): 420-540 mm | |
| | | Seat depth: 380 - 480 mm | |
| TESTED | EN1335- 1, -2:2018, EN1728 | | |
| WARRANTY | 10 years | _ | |
| | | | |

